

Cambridge International Examinations

Cambridge International Advanced Subsidiary and Advanced Level

CANDIDATE NAME					
CENTRE NUMBER			CANDIDATE NUMBER		

* 607612587

PHYSICS 9702/36

Paper 3 Advanced Practical Skills 2

October/November 2018

2 hours

Candidates answer on the Question Paper.

Additional Materials: As listed in the Confidential Instructions.

READ THESE INSTRUCTIONS FIRST

Write your Centre number, candidate number and name on all the work you hand in.

Write in dark blue or black pen.

You may use an HB pencil for any diagrams or graphs.

Do not use staples, paper clips, glue or correction fluid.

DO NOT WRITE IN ANY BARCODES.

Answer **both** questions.

You will be allowed to work with the apparatus for a maximum of one hour for each question.

You are expected to record all your observations as soon as these observations are made, and to plan the presentation of the records so that it is not necessary to make a fair copy of them.

You are reminded of the need for good English and clear presentation in your answers.

Electronic calculators may be used.

You may lose marks if you do not show your working or if you do not use appropriate units.

Additional answer paper and graph paper should be used only if it becomes necessary to do so.

At the end of the examination, fasten all your work securely together.

The number of marks is given in brackets [] at the end of each question or part question.

For Exam	iner's Use
1	
2	
Total	

This document consists of 10 printed pages and 2 blank pages.



You may not need to use all of the materials provided.

- 1 In this experiment, you will investigate a system in equilibrium.
 - (a) Assemble the apparatus as shown in Fig. 1.1.

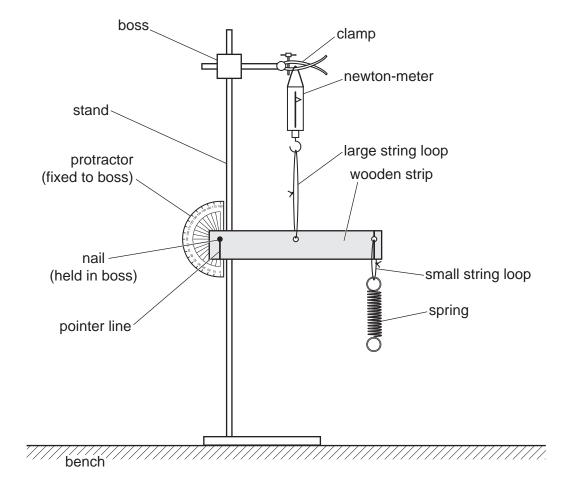


Fig. 1.1

- Adjust the apparatus so that the wooden strip is horizontal, the large string loop and newton-meter are vertical, and the pointer line is aligned with the zero line on the protractor.
- Measure and record the length L_0 of the coiled part of the spring, as shown in Fig. 1.2.

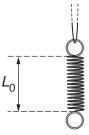


Fig. 1.2

 $L_0 = \dots [1]$

(b) • Pull the spring down a short distance, keeping the small string loop aligned with the line on the wooden strip, as shown in Fig. 1.3.

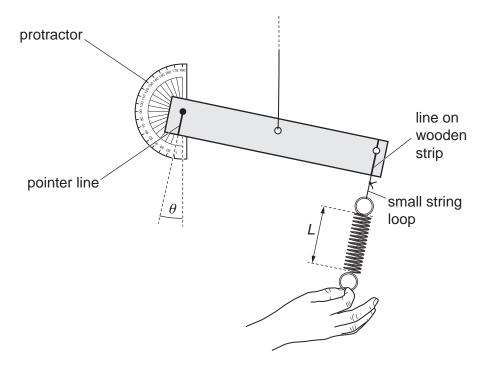


Fig. 1.3

•	Measure and reco	ord the length I	L of the coiled so	ection of the spring	, as shown in Fig. 1.3.

L =


• Read and record the angle θ of the pointer line from the vertical, as shown in Fig. 1.3.

 θ =[1]

(c)	Repeat (b)	using	different	values	of	θ less	than	45°	until you	have	six	sets	of	values	of	θ
	and L.															

Record your results in a table. Include values of $(L-L_0)$ and values of $(\sin \theta)(\cos \theta)$ in your table.

(d) (i) Plot a graph of (L-L₀) on the *y*-axis against (sin θ)(cos θ) on the *x*-axis.
(ii) Draw the straight line of best fit.
(iii) Determine the gradient and *y*-intercept of this line.



6

(e)	It is suggested that th	e quantities <i>L</i> and	θ are related by	v the equation
(~)	it is suggested that the	o quantitioo L and	a did idialog b	y tilo oquat

$$(L-L_0) = a (\sin \theta)(\cos \theta) + b$$

where a and b are constants.

Use your answers in (d)(iii) to determine the values of a and b. Give appropriate units.

a =	 	 	
b=	 	 	
			[2

[Total: 20]

You may not need to use all of the materials provided.

- 2 In this experiment, you will investigate the motion of a hacksaw blade.
 - (a) Assemble the apparatus as shown in Fig. 2.1.

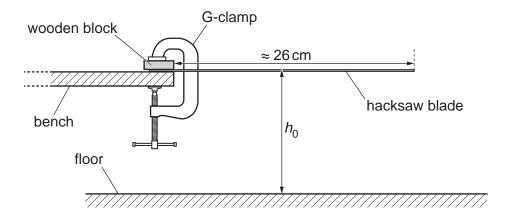


Fig. 2.1 (not to scale)

• The vertical distance from the floor to the top surface of the hacksaw blade is h_0 , as shown in Fig. 2.1.

Measure and record h_0 .

(b) (i) • Place the 100 g mass on the blade with its centre approximately 19 cm from the bench and tape it in position.

When released, the hacksaw blade will bend down, as shown in Fig. 2.2.

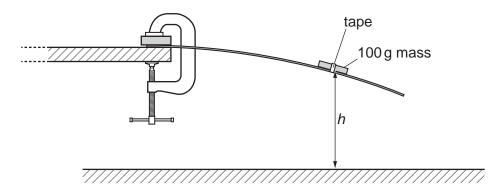


Fig. 2.2 (not to scale)

• The vertical distance from the floor to the top surface of the hacksaw blade at the centre of the mass is *h*.

Measure and record h.

	(ii) Calculate y , where $y = h_0 - h$.
(c)	$y = \dots$ [1] Estimate the percentage uncertainty in your value of y .
(d)	percentage uncertainty =
	Determine the period T of the oscillations.
	<i>T</i> =[2]
(e)	• Move the slotted mass approximately 3cm further from the bench and fix it with tape.
	 Measure and record h.
	• Repeat (b)(ii) and (d) . y =
	T =[3]

(f)	It is suggested that	nt the relationship	between 7	and v is
(')	it io oaggootea tiit	it the relation of the	DOLWOOII 1	aria y io

$$T = c\sqrt{y}$$

where c is a constant.

(i) Using your data, calculate two values o

first value of $c = \dots$ second value of $c = \dots$ [1]

(ii) Explain whether your results support the suggested relationship.

[4]

.....[1]

(g) Theory suggests that an approximate value of the acceleration of free fall
$$g$$
 is given by
$$g = \frac{4\pi^2}{c^2} \, .$$

Using your second value of c, calculate g. Give an appropriate unit.

(h)	(i)	Describe four sources of uncertainty or limitations of the procedure for this experiment	
		1	
		2	
		3	
		4	
			 [4]
		I I	r . 1
	(ii)	Describe four improvements that could be made to this experiment. You may sugge the use of other apparatus or different procedures.	-
	(ii)	Describe four improvements that could be made to this experiment. You may sugge	est
	(ii)	Describe four improvements that could be made to this experiment. You may sugge the use of other apparatus or different procedures.	est
	(ii)	Describe four improvements that could be made to this experiment. You may sugge the use of other apparatus or different procedures. 1.	est
	(ii)	Describe four improvements that could be made to this experiment. You may suggest the use of other apparatus or different procedures. 1	est
	(ii)	Describe four improvements that could be made to this experiment. You may sugge the use of other apparatus or different procedures. 1	
	(ii)	Describe four improvements that could be made to this experiment. You may suggest the use of other apparatus or different procedures. 1	
	(ii)	Describe four improvements that could be made to this experiment. You may suggest the use of other apparatus or different procedures. 1	

[Total: 20]

11

BLANK PAGE

12

BLANK PAGE

Permission to reproduce items where third-party owned material protected by copyright is included has been sought and cleared where possible. Every reasonable effort has been made by the publisher (UCLES) to trace copyright holders, but if any items requiring clearance have unwittingly been included, the publisher will be pleased to make amends at the earliest possible opportunity.

To avoid the issue of disclosure of answer-related information to candidates, all copyright acknowledgements are reproduced online in the Cambridge International Examinations Copyright Acknowledgements Booklet. This is produced for each series of examinations and is freely available to download at www.cie.org.uk after the live examination series.

Cambridge International Examinations is part of the Cambridge Assessment Group. Cambridge Assessment is the brand name of University of Cambridge Local Examinations Syndicate (UCLES), which is itself a department of the University of Cambridge.